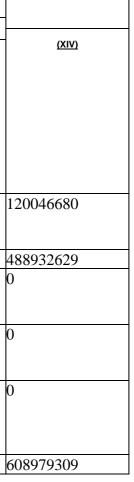
Name of Listed Entity : NCC Limited
Scrip Code/Name of Scrip/Class of Security: NCC
Share Holding Pattern Filed under : 31b
Share Holding Pattern as on : 31-Dec-2021
Declaration: The Listed entity is required to submit the following declaration to the extent of submission of information:-

S. No.	Particulars	Yes/No	
1	Whether the Listed Entity has issued any partly paid up shares?	No	
2	Whether the Listed Entity has issued any Convertible Securities?	No	
3	Whether the Listed Entity has any shares against which depository receipts are issued?	No	
4	Whether the Listed Entity has any shares in locked-in?	Yes	Promoter and Promoter Group
5	Whether any shares held by promoters are pledge or otherwise encumbered?	Yes	Promoter and Promoter Group
6	Whether the Listed Entity has issued any differential Voting Rights?	No	
7	Whether the Listed Entity has issued any Warrants ?	Yes	Promoter and Promoter Group
8	Whether the listed entity has any significant beneficial owner?	Yes	

Table I - Summary Statement holding of specified securities

Catego ry (I)	Category of shareholder (II)	Nos. of shareholde rs (III)	No. of fully paid up equity shares held (IV)	No. of Partly paid- up equity shares	lying	Total nos. shares Held (VII) = (IV)+(V)+ (VI)_	Shareholdi ng as a % of total no. of shares (calculated as per SCRR,	Number of V	sec	hts held in each o curities (IX)	class of	No. of Shares Underlyin g Outstanding convertible securities	Shareholding as a % assuming full conversion of convertible securities (as		f Locked in ares <u>KII)</u>	Number of Sh pledged or otherwise encumbered (XI		
				held (V)	Deposi tory Recei		1957) (VIII)	No of Voting	Rights		Total as	(including Warrants)	a percentage of	No. (a)	As a % of total	No. (a)	As a % of total	1
					pts (VI)		As a % of (A+B+C2)	Clas s eg: X	Clas s eg:y	Tot al	a % of (A+B+ C)	(X)	diluted share capital) (XI)= (VII)+(X) As a % of (AB+C2)		% of total Shar es held (b)		% of total Share s held (b)	
А	Promoter & Promoter Group	29	120046680	0	0	120046680	19.68	120046680	0	120046680	19.68	18000000	21.99	9200000	7.66	23285000	19.4	1
В	Public	306038	489799908	0	0	489799908	80.32	489799908	0	489799908	80.32	0	78.01	0	0			4
С	Non Promoter- Non Public	0	0	0	0	0		0	0	0	0	0		0	0			0
C1	Shares underlying DRs	0	0	0	0	0		0	0	0	0	0		0	0			0
C2	Shares held by Employee Trusts	0	0	0	0	0	0	0	0	0	0	0	0	0	0			0
	Total	306067	609846588	0	0	609846588	100	609846588	0	609846588	100	18000000	100	9200000	1.51	23285000	3.82	6



Number of equity shares held in dematerialized form

	Category & Name of the Shareholders (I)	PAN (II)	No. of shareh older (III)	No. of fully paid up equity shares held	Partly paid-up equity shares held (V)	Nos. of shares underlyi ng Deposit	held (VII =	Sharehol ding % calculated as per SCRR, 1957		Voting Ri lass of se	ghts held in curities (IX)		No. of Shares Underlying Outstanding convertible	Shareholding , as a % assuming full conversion	Numbe Locked share	lin	Number of Shares pledged or otherwise encumbered		Number of equity shares held in dematerialized form
				(IV)	(V)	Deposit ory Receipt s (VI)	IV+V+VI)	1957 As a % of (A+B+C 2) (VIII)	No of Votin Class X	ng Rights Clas S Y	Tot al	Total as a % of Total Voting rights	securities (including Warrants) (X)	of convertible securities (as a percentage of diluted share capital) (XI) = (VII)+(X) as a % of A+B+C2	No. (a)	As a % of total Shar es held b)	No. (a)	(XIII) As a % of total share s held (b)	(XIV)
1	Indian		0	0	0	0	0	0	0	0	0	0	0	0	0	0	0	0	0
а	Individuals/Hi ndu undivided Family		25	35683607	0	0	35683607	5.85	35683607	70	35683607	5.85	18000000	8.55	0	0	11585000	32.47	35683607
		AAOPU749 7H		55000	0	0	55000	0.01	55000	0	55000	0.01	7000000	1.12	0	0	0	0	55000
	BHARATHI			124059	0	0		0.02	124059	0		0.02	1700000	0.29	0	0	0	0	124059
		ABQPA392 2Q	1	4940740	0	0	4940740	0.81	4940740	0	4940740	0.81	0	0.79	0	0	0	0	4940740
		ABQPA441 5Q	1	563902	0	0	563902	0.09	563902	0	563902	0.09	0	0.09	0	0	0	0	563902
		ABQPA441 6P	1	7000000	0	0	7000000	1.15	7000000	0	7000000	1.15	0	1.11	0	0	3900000	55.71	700000
	SUBHADRA JYOTHIRMA YI A		1	308091	0	0	308091	0.05	308091	0	308091	0.05	0	0.05	0	0	0	0	308091
	SATYANAR AYANAMM A A V		1	7288	0	0	7288	0	7288	0	7288	0	0	0	0	0	0	0	7288
		ABQPA442 0P	1	1143022	0	0	1143022	0.19	1143022	0	1143022	0.19	2500000	0.58	0	0	0	0	1143022
		ABSPJ3908 K	1	287859	0	0	287859	0.05	287859	0	287859	0.05	425000	0.11	0	0	0	0	287859
	JAMPANNA VENKATA RANGA RAJU	ABSPJ3909J	1	2465916	0	0	2465916	0.4	2465916	0	2465916	0.4	0	0.39	0	0	0	0	2465916
	RANGARAJ U A A V	В		1983196	0		1983196		1983196		1983196		0	0.32	0	0	0	0	1983196
	ALLURI SRIMANNA RAYANA RAJU	ACEPA2193 A	1	4992985	0	0	4992985	0.82	4992985	0	4992985	0.82	0	0.8	0	0	4975000	99.64	4992985
		ACEPA2194	1	4481569	0	0	4481569	0.73	4481569	0	4481569	0.73	0	0.71	0	0	2710000	60.47	4481569

Table II - Statement showing shareholding pattern of the Promoter and Promoter Group

1				1		1	1	1	-	1			1		1			
	H																	
KRISHNAM																		
RAJU																		
SRINIVAS	ACEPA2196	1	174000	0	0	174000	0.03	174000	0	174000	0.03	1700000	0.3	0	0	0	0	174000
RAMARAJU	F																	
ALLURI																		
	ACEPA2197	1	1221578	0	0	1221578	0.2	1221578	0	1221578	0.2	0	0.19	0	0	0	0	1221578
NARAYANA		1	1221370	U	Ŭ	1221370	0.2	1221370	V	1221370	0.2	Ŭ.	0.17	Ŭ	U U	Ŭ	U	1221370
RAJU																		
		1	170500	0	0	170500	0.02	170500	0	170500	0.02		0.02		0			170500
BHUPATHI	ACEPB30/1	1	178590	0	0	178590	0.03	178590	0	178590	0.03	0	0.03	0	0	0	0	178590
RAJU	E																	
KAUSALYA																		
CHAITANY	ADSPV4723	1	306121	0	0	306121	0.05	306121	0	306121	0.05	850000	0.18	0	0	0	0	306121
A VARMA	E																	
	AETPA9114	1	113884	0	0	113884	0.02	113884	0	113884	0.02	0	0.02	0	0	0	0	113884
SRIDEVI	T			Ĩ					ľ					-	Ĩ			
MANTHENA	, Λ FDD Λ 3778	1	1225530	0	0	1225530	0.2	1225530	0	1225530	0.2	0	0.2	0	0	0	0	1225530
	APTIA5270	1	1223330	U	0	1225550	0.2	1223330	U	1223330	0.2	0	0.2	0	0	0	U	1223330
SWETHA		1	72201	0	0	72001	0.01	72201	6	72201	0.01		0.01	-	0	0		72001
NEELAVAT		1	73281	U	U	73281	0.01	73281	U	73281	0.01	μ	0.01	U	U	U	ν	73281
	A																	
ALLURI																		
SRI	AIAPA9447	1	41780	0	0	41780	0.01	41780	0	41780	0.01	1700000	0.28	0	0	0	0	41780
HARSHA	М																	
VARMA																		
ALLURI																		
	AMDPA822	1	3000000	0	0	3000000	0.40	3000000	0	3000000	0.40	0	0.48	0	0	0	0	3000000
		1	3000000	U	0	500000	0.49	5000000	U	5000000	0.49	U	0.40	U	0	0	U	5000000
UDDARAJU 9			1 = 1 0 0	0	-	1.5100	0	1.5100	0	1.5100	0	1.500000		-	0			1.5100
	ANRPA936	1	15100	0	0	15100	0	15100	0	15100	0	1700000	0.27	0	0	0	0	15100
	6P																	
VARMA																		
ALLURI	AWBPG002	1	420950	0	0	420950	0.07	420950	0	420950	0.07	0	0.07	0	0	0	0	420950
SRAVANI	1A																	
JAMPANNA		1	559166	0	0	559166	0.09	559166	0	559166	0.09	425000	0.16	0	0	0	0	559166
SOWJANYA		-	007100	Ŭ	Ŭ	000100	0.07	007100	Ŭ	007100	0.07	120000	0.10	Ŭ	Ŭ	Ŭ	Ŭ	000100
	ACEPA2199	0	0	0	0	0	0	0	0	6	0	0	0	0	0	0	0	0
	ACEFA2199	0	0	U	0	⁰	0	V	U	0	V	V	V	U	U	0	U	0
Venkata																		
Satyanarayan																		
a Raju												_						
Central		0	0	0	0	0	0	0	0	0	0	0	0	0	0	0	0	0
Government/																		
State																		
Government(s																		
)																		
Financial		0	0	0	0	0	0	0	0	0	0	0	0	0	0	0	0	0
Institutions/		~	~		Ĭ	Ĩ	Ĭ	ľ	Ĭ	ľ	Ĭ	Ĭ	ľ	Ĭ		ľ	ľ	ľ
Banks		4	04262072	0	0	04262072	12.02	04262072		04262072	12.02		12.44	00000	10.01	11700000	12.07	0.42/2072
A 041-	4	+	84363073	U	V	845050/3	15.85	84363073	0	84363073	15.85	μ	13.44	92000	10.91	11700000	13.87	84363073
Any Other														00				
(specify)			84363073	0	0	84363073	13.83	84363073	30	84363073	13.83	р	13.43	92000	14.48	11700000	77.26	84363073
(specify) Bodies	4	4	0.000070						1		1	1	1	00	1	1	1	1
(specify) Bodies Corporate														00				
(specify) Bodies	AACCN087		2196179	0	0	2196179	0.36	2196179	0	2196179	0.36	0	0.35	00	0	0	0	2196179
(specify) Bodies Corporate NARASIMH	AACCN087 2E			0	0	2196179	0.36	2196179	0	2196179	0.36	0	0.35	00	0	0	0	2196179

RS PRIVAT	E																	
LIMITED A V S R HOLDINGS PRIVATE LIMITED	AAFCA045 5K	1	63556225	0	0	63556225	10.42	63556225	0	63556225	10.42	0	10.12	92000 00	14.48	0	0	63556225
		1	3467000	0	0	3467000	0.57	3467000	0	3467000	0.57	0	0.55	0	0	0	0	3467000
SIRISHA PROJECTS PRIVATE LIMITED	AAICS9229 C		15143669	0	0	15143669	2.48	15143669	0	15143669	2.48	0	2.41	0	0	11700000	77.26	15143669
Arnesh Ventures Private Ltd	AAFCA207 1D	0	0	0	0	0	0	0	0	0	0	0	0	0	0	0	0	0
	AACCB620 2A	0	0	0	0	0	0	0	0	0	0	0	0	0	0	0	0	0
Sub-Total (A)(1)		29	120046680	0	0	12004668 0	19.68	12004668 0	0	12004668 0	19.68	18000000	21.99	92000 00	7.66	23285000	19.4	120046680
Foreign		0	0	0	0	0	0	0	0	0	0	0	0	0	0	0	0	0
Individuals (Non- Resident Individuals/ Foreign Individuals)		0	0	0	0	0	0	0	0	0	0	0	0	0	0	0	0	0
Government		0	0	0	0	0	0	0	0	0	0	0	0	0	0	0	0	0
Institutions		0	0	0	0	0	0	0	0	0	0	0	0	0	0	0	0	0
Foreign Portfolio Investor		0	0	0	0	0	0	0	0	0	0	0	0	0	0	0	0	0
Any Other (specify)		0	0	0	0	0	0	0	0	0	0	0	0	0	0	0	0	0
Sub-Total (A)(2)		0	0	0	0	0	0	0	0	0	0	0	0	0	0	0	0	0
Total Shareholding of Promoter and Promoter Group (A)= (A)(1)+(A)(2	r	29	120046680	0	0	12004668 0	19.68	12004668 0	0	12004668 0	19.68	18000000	21.99	92000 00	7.66	23285000	19.4	120046680

Table III - Statement showing shareholding pattern of the Public shareholder

Category & Name of the Shareholders (I)	PAN (II)	Nos. of share holder (III)	No. of fully paid up equity share s held (IV)	Partly paid- up equity shares held	Nos. of shares underlying Depository Receipts (VI)	Total nos. shares held <u>VII =</u> <u>IV+V+V</u> I	Share hol ding % calcul ate d	Number of V	(oting Righ	ts held in each cla (IX)	ass of securities	No. of Shares Underlying Outstandin g convertible	Total shareholding , as a % assuming full conversion of convertible	Locke	mber of d in shares (XII)		of Shares otherwise ered (XIII)	Number of equity shares held in dematerialized form (XIV)
				(V)			as per SCRR , 1957 As a	No of Voting	-	Total	Total as a % of Total Voting rights		securities (as a percentage of diluted share capital)	No. (a)	As a % of total Shar es	No. (Not applicable) (a)	As a % of total share s held (Not	
							% of (A+B+ C2) VIII	Class X	Class Y	Tot al	- g		(XI)		held (b)	1-7	applicable) (b)	
l Institutions		0	0	0	0	0	0	0	0	0	0	0	0	0	0			0
a Mutual		15	73886922	0	0	73886922	12.12	73886922	0	73886922	12.12	0	11.77	0	0			73885922
Funds/																		
ADITYA	AAATB0102C	1	10848015	0	0	10848015	1.78	10848015	0	10848015	1.78	0	1.73	0	0			10848015
BIRLA SUN																		
LIFE																		
TRUSTEE																		
PRIVATE																		
LIMITED																		
A/C ADITYA	X																	
BIRLA SUN																		
LIFE																		
INFRASTRU CTURE																		
FUND																		
NIPPON	AAATR0090B	1	19166471	0	0	19166471	3.14	19166471	0	19166471	3.14	0	3.05	0	0			19166471
LIFE INDIA	MAAIROOJOD	1	17100471	U I	U III	1/100-/1	5.14	17100471	V	17100471	5.14	0	5.05	U	0			17100471
TRUSTEE																		
LTD-A/C																		
NIPPON																		
POWER &																		
INFRA																		
FUND																		
IDFC	AAETS9556K	1	20878437	0	0	20878437	3.42	20878437	0	20878437	3.42	0	3.33	0	0			20878437
STERLING																		
VALUE																		
FUND																		
> Venture		0	0	0	0	0	0	0	0	0	0	0	ρ	0	0			0
Capital Funds			1 (1000	0	0	1 (1000	0.02	1 (1000		1 (1000	0.02			0	0			1 (1000
c Alternate		2	161000	U	0	161000	0.03	161000	0	161000	0.03	0	0.03	0	0			161000
Investment																		
Funds		0	0	0	0	0	0	0	0	0	0	0	0	0	0			0
l Foreign		U	U	μ	U	U	U	U	V	U	0	U	ν	U	U			V
Venture Capital																		
Capital Investors																		
e Foreign		112	70838278	0	0	70838278	11.62	70838278	0	70838278	11.62	0	11.28	0	0			70838278
Portfolio			10030210	ľ	V I	10030210	11.02	10030210		10030210	11.02	U I	11.20		U I			10030210
Investors																		

institutions institutions individuals - 301564 283955169 0 283955169 0 283955169 0 45.66 0 45.23 0 0 0 283110402 individuals - 301564 283955169 0 283955169 0 283955169 0 283955169 0 45.66 0 45.23 0 0 0 283110402 individual share shareholders nodifing nominal share nominal share nominal share 28395169 0 28395169 0 25.78 0				_	_					_	_	-	_	-		_	<u>.</u>	
ONL NDCX ONL NDCX ONL NDCX ALCK1395C I Issesse		TOTAL																
ONL NDCX ONL NDCX ONL NDCX ALCK1395C I Issesse																		
STOCK FLNDS AAFCK130S I Istasses I Istasses Istasses<																		
NDRX FUND COMPACTOR ALICA ALICAC ALICAC ALICAC ALICAC ALICAC ALICAC ALICAC																		
LIND REF A-FCK136S (R) Image of the ima																		
KFCO FUND Rendicial Mediational Mathematical Mediational Mathematical Mediational Mathematical Mediational Mathematical Mediational Mediati																		
FUND Imach Imach <thi< td=""><td></td><td></td><td></td><td></td><td></td><td></td><td></td><td></td><td></td><td></td><td></td><td></td><td></td><td></td><td></td><td></td><td></td><td></td></thi<>																		
Image: Additional point of the sector of the sect			AAFCK1305G	1	13189398	0	0	13189398	2.16	13189398	0	13189398	2.16	0	2.1	0	0	13189398
Institutional Bauks Institutions/ Bauks Institutions/ Bauks <thinstitutions <br="">Bauks Institutions/ Bauks</thinstitutions>		FUND																
Institutional Bauks Institutions/ Bauks Institutions/ Bauks <thinstitutions <br="">Bauks Institutions/ Bauks</thinstitutions>	f	Financial		4	3538	0	0	3538	0	3538	0	3538	0	0	0	0	0	2538
Back Image Image <thi< td=""><td></td><td></td><td></td><td></td><td></td><td></td><td></td><td></td><td></td><td></td><td></td><td></td><td></td><td></td><td></td><td></td><td></td><td></td></thi<>																		
9 9																		
Companies I				0	0	0	0	0	h	0	0	0	0	0	0	0	0	0
a b	g			0	U	0	0	0	V	0	V	0	0	0	0	0	U	0
Funds/ Funds/ Funds Image: Section of						0	0	0		0			0	0			0	0
Prusion Funds Prusion (point) Prusion (point) Prusion (poi				0	0	0	0	0	0	0	0	0	0	0	0	0	0	0
Imads Image Image <th< td=""><td></td><td></td><td></td><td></td><td></td><td></td><td></td><td></td><td></td><td></td><td></td><td></td><td></td><td></td><td></td><td></td><td></td><td></td></th<>																		
is Ary Other (specify) 0 144887738 0 144889738 23.76 144889738 23.76 0 23.08 0 0 144887738 2 Certral Goverment(s V President of India 0<																		
Ispecify/ Bub-Total Ispecify/ Box Ispecify/ Box Ispecify/ Bix Ispecify/ Bix <thispecify <br="">Bix Ispecify/ Bix <thispecify <="" td=""><td></td><td>Funds</td><td></td><td></td><td></td><td></td><td></td><td></td><td></td><td></td><td></td><td></td><td></td><td></td><td></td><td></td><td></td><td></td></thispecify></thispecify>		Funds																
Ispecify/ Bub-Total Ispecify/ Box Ispecify/ Box Ispecify/ Bix Ispecify/ Bix <thispecify <br="">Bix Ispecify/ Bix <thispecify <="" td=""><td>i</td><td>Any Other</td><td></td><td>0</td><td>0</td><td>0</td><td>0</td><td>0</td><td>0</td><td>0</td><td>0</td><td>0</td><td>0</td><td>0</td><td>0</td><td>0</td><td>0</td><td>0</td></thispecify></thispecify>	i	Any Other		0	0	0	0	0	0	0	0	0	0	0	0	0	0	0
Matrix Matrix<																		
(B)() (m) (m) </td <td></td> <td></td> <td></td> <td>133</td> <td>144889738</td> <td>0</td> <td>0</td> <td>144889738</td> <td>23 76</td> <td>144889738</td> <td>0</td> <td>144889738</td> <td>23.76</td> <td>0</td> <td>23.08</td> <td>0</td> <td>0</td> <td>144887738</td>				133	144889738	0	0	144889738	23 76	144889738	0	144889738	23.76	0	23.08	0	0	144887738
2 Cartaria D <thd< th=""> D <thd< th=""> D D <thd< td="" th<=""><td></td><td></td><td></td><td>155</td><td>111002750</td><td>0</td><td>Ŭ</td><td>111007750</td><td>23.70</td><td>111007750</td><td>Ŭ.</td><td>111007750</td><td>23.70</td><td>Ŭ.</td><td>25.00</td><td>Ŭ</td><td>U U</td><td>111007750</td></thd<></thd<></thd<>				155	111002750	0	Ŭ	111007750	23.70	111007750	Ŭ.	111007750	23.70	Ŭ.	25.00	Ŭ	U U	111007750
Sovermment/ State adai Sovermment/ State	2			0	0	0	0	0	6	0	0	0	0	0	0	0	0	0
State Sub- Total Sub- Total Image: Sub- Total	Ζ			U	0	0	0	0	0	0	U	0	0	0	0	U	U	0
Solution Image																		
j / Pesident of india incl incl </td <td></td>																		
India India Imain Imain <th< td=""><td></td><td></td><td></td><td></td><td></td><td></td><td></td><td></td><td></td><td></td><td></td><td></td><td></td><td></td><td></td><td></td><td></td><td></td></th<>																		
Sb-Total (B)(2) 0)/ President of																
(B)C) (C) (C) </td <td></td> <td>India</td> <td></td>		India																
(B)C) (C) (C) </td <td></td> <td>Sub-Total</td> <td></td> <td>0</td>		Sub-Total		0	0	0	0	0	0	0	0	0	0	0	0	0	0	0
3 Non-institutions 0				-	-		-	-	-	-	-	-	-	-	-	-		-
institutions image				0	0	0	0	0	0	0	0	0	0	0	0	0	0	0
a Individuals - O 30156 0 28395169 0 28395169 0 0 0 0 0 283110402 in Individual shareholders holding nominal share capital up to Rs. 2 lakb. 301451 161843614 - 161843614 - 161843614 - 161843614 2.5.4 0 2.5.7.8 0 0 - 160998847 in Individual shareholders holding nominal share capital up to Rs. 2 lakb. 113 12211155 - 161843614 0 161843614 2.5.4 0 - 2.7.8 0 <td></td> <td></td> <td></td> <td>U</td> <td>0</td> <td>0</td> <td>Ŭ</td> <td>0</td> <td>P .</td> <td>0</td> <td>Ŭ.</td> <td>Ŭ</td> <td>Ŭ.</td> <td>U U</td> <td>Ŭ.</td> <td>Ŭ</td> <td>U U</td> <td>0</td>				U	0	0	Ŭ	0	P .	0	Ŭ.	Ŭ	Ŭ.	U U	Ŭ.	Ŭ	U U	0
shareholders hording nominal share capital up to Res. 2 takhs. Image: shareholders hording shareholders holding nominal share capital in excess of Rs. 2 takhs. Image: shareholders holding nominal share capital in excess of Rs. Image: shareholders holding nominal shareholders holding nominal shareholders holding nominal sharehold				201564	292055160	0	0	292055160	1656	002055160	0	002055160	1656	0	45.02	0	0	292110402
shareholders hording nominal share capital up to Res. 2 takhs. Image: shareholders hording shareholders holding nominal share capital in excess of Rs. 2 takhs. Image: shareholders holding nominal share capital in excess of Rs. Image: shareholders holding nominal shareholders holding nominal shareholders holding nominal sharehold				301304	283955109	0	-	283955109	40.30	283955109	0			-	45.25		0	
holding nominal share capital up to Rs. 2 lakhs. Image: Capital up to Rs. 2 lakhs.				301451	161843614	0	0	161843614	26.54	161843614	0	161843614	26.54	0	25.78	0	0	160998847
nominal share capital up to Rs. 2 lakhs. nominal share capital up to Rs. 2 lakhs. nominal share capital up to Rs. 2 lakhs. nominal share capital in excess of Rs. 2 lakhs. 113 122111555 0 0 0 0																		
capital up to Rs. 2 lakhs. capital up to Rs. 2 lakhs. <thc></thc> capital up to Rs. 2 lakhs. </td <td></td>																		
Rs. 2 lakhs. Image: Constraint of the																		
Rs. 2 lakhs. Image: Constraint of the		capital up to																
iii Individual shareholders holding nominal share capital in excess of Rs. 2 lakhs. 113 12211155 0 12211155 <td></td> <td>Rs. 2 lakhs.</td> <td></td>		Rs. 2 lakhs.																
shareholders holding nominal share capital in excess of Rs. 2 lakhs. shareholders shareho				113	122111555	0	0	122111555	20.02	122111555	0	122111555	20.02	0	19.45	0	0	122111555
holding nominal share capital in excess of Rs. 2 lakhs. Image: Second Secon							·							-		-		
nominal share capital in excess of Rs. 2 lakhs. and an an an an and an an an and an																		
capital in excess of Rs. 2 lakhs. l		nominal chara																
excess of Rs. 2 lakhs. a <td></td>																		
2 lakhs		capital in																
REKHA JHUNJHUN WALA AAEPJ2191B 1 66733266 0 66733266 0 66733266 0 66733266 10.94 0 10.63 0 0 0 66733266 b NBFCs registered with RBI 0 <td< td=""><td></td><td></td><td></td><td></td><td></td><td></td><td></td><td></td><td></td><td></td><td></td><td></td><td></td><td></td><td></td><td></td><td></td><td></td></td<>																		
JHUNJHUN WALAImage: Second se																		
WALAImage: Second s			AAEPJ2191B	1	66733266	0	0	66733266	10.94	66733266	0	66733266	10.94	0	10.63	0	0	66733266
WALAImage: Second s		JHUNJHUN																
bNBFCs registered with RBI00 <t< td=""><td></td><td>WALA</td><td></td><td></td><td></td><td></td><td></td><td></td><td></td><td></td><td></td><td></td><td></td><td></td><td></td><td></td><td></td><td></td></t<>		WALA																
registered with RBI Image: Second				0	0	0	0	0	0	0	0	0	0	0	0	0	0	0
with RBI Image: Constraint of the state of				ľ	-		Ĩ		ľ	Ĩ		Ĩ	ľ	Ĭ		Ĭ	Ĩ	Ĭ
c Employee 0 0 0 0 0 0 0 0 0 0 0 0 0 0 0 0 0 0		with PRI																
				0	0	0	6	0	6	0	0	0	6	0	0	6	0	0
				U	V	U	V	U	P	V	V	P	V	U	V	V	V	U
		1 rusts											1					

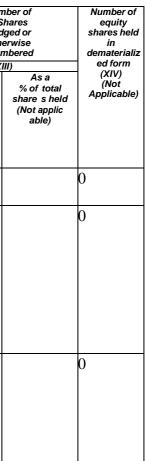
d	Overseas Depositories	0	0	0	0	0	0	0	0	0	0	0	0	0	0	0
	(holding DRs)															
	(balancing															
	figure)															
e	Any Other	4341	60955001	0	0	60955001	10	60955001	0	60955001	10	0	9.71	0	0	60934489
	(specify)								~							
	Bodies	782	37421563	0	0	37421563	6.14	37421563	0	37421563	6.14	0	5.96	0	0	37401051
	Corporate	1	10140700	0	0	10140790	1.((10140790	0	10149780	1.((0	1.62	0	0	10140790
	TATA AIA AABCT3784C LIFE	1	10149780	U	0	10149780	1.66	10149780	0	10149780	1.66	0	1.62	0	0	10149780
	INSURANCE															
	CO LTD-															
	WHOLE															
	LIFE MID															
	CAP															
	HDFC LIFE AAACH8755L	1	11056149	0	0	11056149	1.81	11056149	0	11056149	1.81	0	1.76	0	0	11056149
	INSURANCE															
	COMPANY															
	LIMITED	100		0					0							
	Clearing	109	616771	0	0	616771	0.1	616771	0	616771	0.1	0	0.1	0	0	616771
	Members	h	10025650	0	0	10025650	2.1	19025659	0	19025659	2.1	0	3.02	0	0	19025659
	Firm Rekha AAHFR8059H	1	18925658 11600000	0	0	18925658 11600000	5.1 1.9	18925658 11600000	0	18925658 11600000	3.1 1.9	0	1.85	0	0	18925658 11600000
	Jhunjhunwala	1		0	0				0			0		0	0	
	Subhi ACVFS7166E	1	7325658	0	0	7325658	1.2	7325658	0	7325658	1.2	0	1.17	0	0	7325658
	Consultancy															
	Services LLP	1	470210	0	0	470210	0.09	470210	0	470210	0.09	0	0.02	0	0	470210
	IEPF Non-Resident	3438	479219 8229360	0	0	479219 8229360	0.08	479219 8229360	0	479219 8229360	0.08	0	0.08	0	0	479219 8229360
	Indian (NRI)	5456	0229300	0	0	0229300	1.55	8229300	0	8229300	1.55	0	1.51	U	0	8229300
	Others	6	14206146	0	0	14206146	2.33	14206146	0	14206146	2.33	0	2.26	0	0	14206146
-	Trusts	5	1942	0	0	1942	0	1942	0	1942	0	0	0	0	0	1942
	Sub-Total	305905	344910170	0	0		56.56	344910170	0	344910170	56.56	0	54.94	0	0	344044891
	(B)(3)			Ĩ										ľ		
	Total Public	306038	489799908	0	0	489799908	80.32	489799908	0	489799908	80.32	0	78.01	0	0	488932629
	Shareholding															
	(B)=															
	(B)(1)+(B)(2)															
	+(B)(3)															

	Category & Name of the Shareholders (I)	PAN (II)	No. of Share holder (III)	No. of fully paid up equity share s held (IV)	Partly paid-up equity shares held (V)	Nos. of shares underlying Depository Receipts (VI)	Total no. shares held (VII = IV+V+VI)	Share holding % calculate d as per SCRR, 1957 As a % of (A+B+C2) (VIII)	each	class of se	ghts held in curities (IX)	Total as a % of	No. of Shares Underlying Outstanding convertible securities (including Warrants)	assuming full conversion of	Number of Locked in shares (XII No.	As a % of total	Num Sh pledg othe encum (XII No. (Not applica ble)	ha ge erv nb
								(1)	Class X	Class Y	Tot al	Total Voting rights	(X)	(as a percentage of diluted share capital) (XI)		Shar es held	ble)	
1	Custodian/DR Holder		0	0	0	0	0		0	0	0	0	0		0	0		
2	Employee Benefit Trust (under SEBI (Share based Employee Benefit) Regulations, 2014)		0	0	0	0	0	0	0	0	0	0	0	0	0	0		
	Total Non- Promoter- Non Public Shareholding (C)= (C)(1)+(C)(2)		0	0	0	0	0		0	0	0	0	0		0	0		

Table IV - Statement showing shareholding pattern of the Non Promoter- Non Public shareholder

Table V - Statement showing shareholding pattern of the Significant Beneficiary Owner (SBO)

	Name	PAN	Passport No. in case of a foreign	Nationality	Details of holding/ e	exercise of right of the S	BO in the reporting compan	y, whether direct or in	ndirect*	Date of creation / acquisition of significant beneficial interes
			national		Shares	Voting rights	Rights on distributable dividend or any other distribution	Exercise of control	Exercise of significant influence	
1	Rekha	AAEPJ2191		India	13.47	13.47	0			
	Jhunjhunwala	В								
А	RARE	AAHFR805		India	1.9	1.9		No	No	01-Feb-2005
	Investments	9H								
В	RARE	AAACR708		India	0.05	0.05		No	No	10-Jun-2013
	SHARES	6E								
	AND STOCK									
	PVT LTD									
С	Rekha	AAEPJ2191		India	10.94	10.94		No	No	07-Oct-2006
	Jhunjhunwala	В								






Table II- Unclaim Details

Details of Shares which remain unclaimed may be given her	e along with details such as number of shareholders, outstanding share
demat/unclaimed suspens	se account, voting rights which are frozen etc.
No. of shareholders	No of share held
0	25984

Table III- Person in Concert

Details of the shareholders ac	cting as persons in Concert i	including their Shareholding]
Name of shareholder	Name of PAC	No. of share	Holding %
JHUNJHUNWALA RAKESH RADHESHYAM	Rakesh Jhunjhunwala	3847666	0.63
JHUNJHUNWALA REKHA RAKESH	0	66733266	10.94
RARE SHARES AND STOCKS PVT. LTD.	0	298000	0.05
SUSHILADEVI PURUSHOTTAMDAS GUPTA	0	750000	0.12
RAJESHKUMAR RADHESHYAM JHUNJHUNWALA	0	155000	0.03
REKHA JHUNJHUNWALA	0	11600000	1.9

